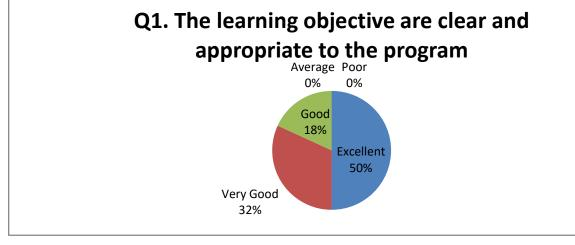
# Government College Bhoranj(Tarkwari) District Hamirpur (H.P.) 175025 Session 2020-2021

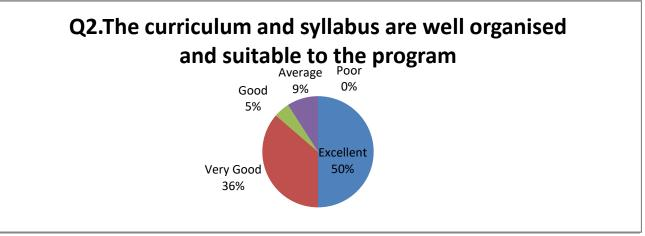
**Teachers Feedback on Curriculum** 

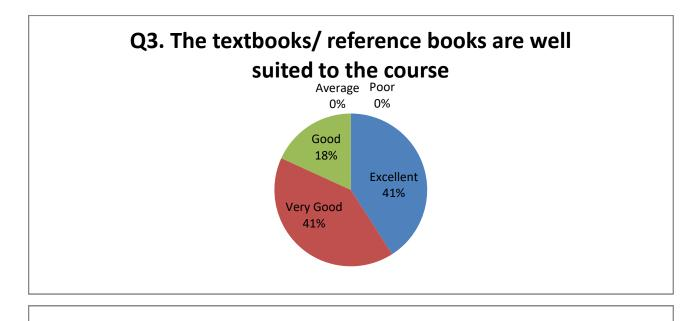
### Analysis of feedback from Teachers on curriculum for the session 2020-21

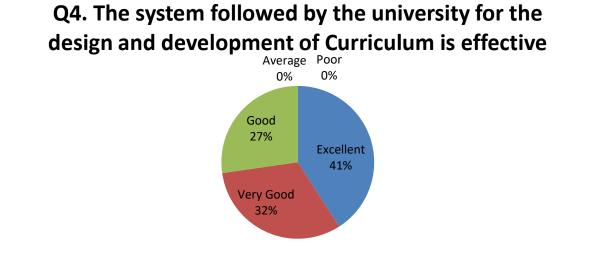
The feedback on curriculum was collected from the teachers. The main objective was to evaluate the suitability of the course ,learning objectives, its usefulness , career orientation , upgradation of curriculum,theory/practical balance,relevance of books recommended and the value added by the skill enhancement course. The feedback taken on different components of curriculum was taken from the teachers and is tabulated in Table No.1

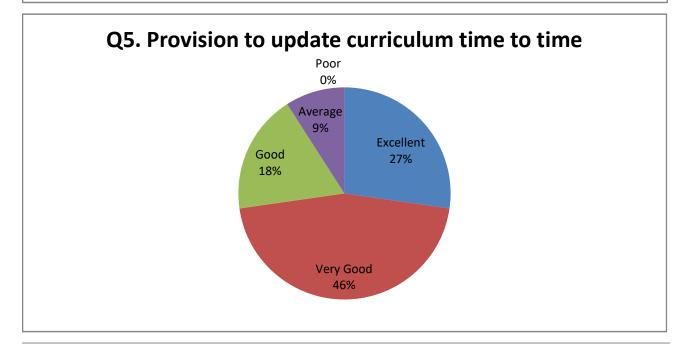
Questions	Excellent	Very Good	Good	Average	Poor
Q1	50.0	31.8	18.2	0.0	0.0
Q2	50.0	36.4	4.5	9.1	0.0
Q3	40.9	40.9	18.2	0.0	0.0
Q4	40.9	31.8	27.3	0.0	0.0
Q5	27.3	45.5	18.2	9.1	0.0
Q6	27.3	59.1	13.6	0.0	0.0
Q7	40.9	36.4	13.6	9.1	0.0
Q8	27.3	36.4	27.3	9.1	0.0
Average	38.1	39.8	17.6	4.5	0.0

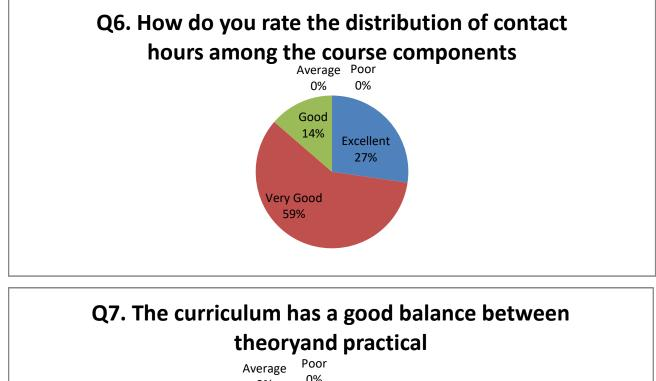


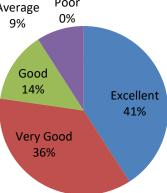


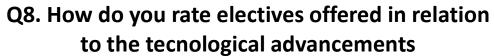


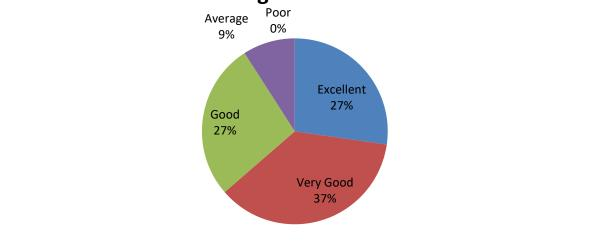












Feedback analysis of Table No1 for the academic Session 2020-21, 38% of teachers have responded that different components of curriculum like suitability of the course ,learning objectives, its usefulness , career orientation , upgradation of curriculum,theory/practical balance,relevance of books recommended and the value added by the skill enhancement course was found excellent,followed by 40 % very good,18% good and 5% have rated it average .This reveals that the BoS at university level and teachers at college level have put their best efforts in the design and implementation of curriculum.

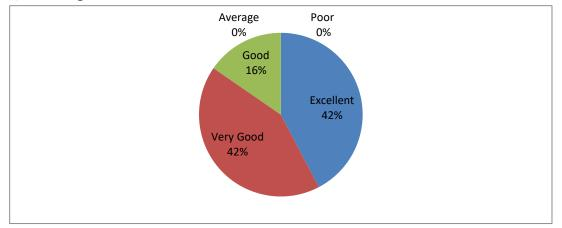
## Government College Bhoranj(Tarkwari) District Hamirpur (H.P.) 175025 Session 2020-2021 Student Feedback on Curriculum

#### Analysis of feedback from students on curriculum for the session 2020-21

The feedback on curriculum was collected from the students. The main objective was to evaluate the suitability of the course ,its usefulness , career orientation , interest generated by the teacher and the value added by the skill enhancement course. The feedback taken on different components of curriculum was taken from the students and is tabulated in Table No.5

	Excellent	Very Good	Good	Average	Poor
Q1	42.06	42.06	15.89	0.00	0.00
Q2	27.10	42.06	22.43	8.41	0.00
Q3	31.78	42.99	19.63	5.61	0.00
Q4	49.53	35.51	14.02	0.93	0.00
Q5	48.60	30.84	15.89	4.67	0.00
Q6	35.51	35.51	23.36	3.74	1.87
Q7	25.23	44.86	26.17	3.74	0.00
Q8	33.64	39.25	23.36	2.80	0.93
Average	36.68	39.14	20.09	3.74	0.35

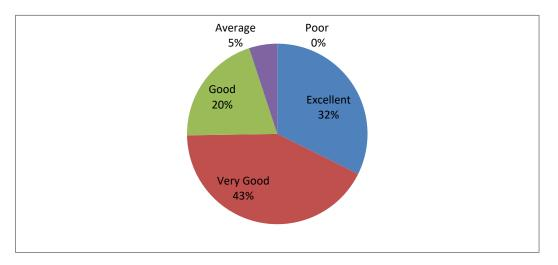
Q1. The sequence of the courses in the curriculum



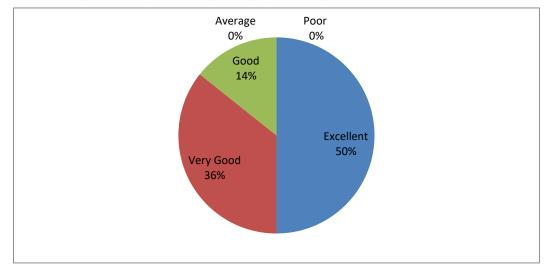
#### Q2.Size of syllabus in terms of the load on the students



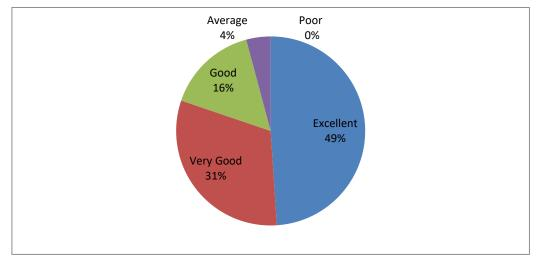
#### Q3. Whether the syllabus is career oriented?

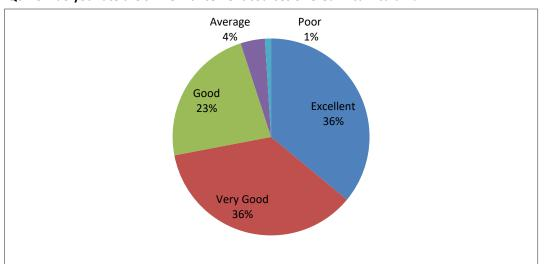


#### Q4. Interest generated by teacher regarding syllabus of your course?



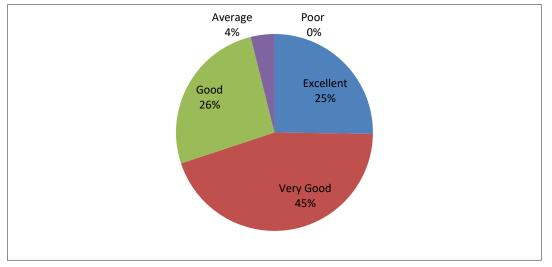




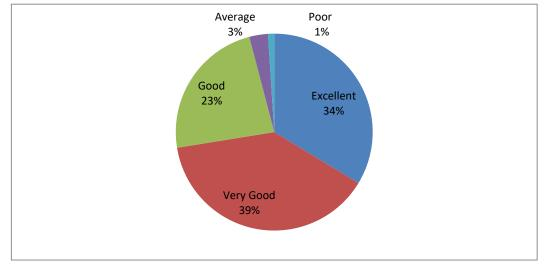


#### Q6 How do you rate the skill enhancement courses offered in curriculum?

#### Q7 The objective stated to each of the course.



#### Q8 Almost entire syllabus was covered in the class by the teacher?



Feedback analysis of Table No 5 for the academic Session 2019-20, 36.68% of students have responded that different components of curriculum like sequence,size of syllabus, its relevance, books in library ,interest generated by the teacher, objective of the curriculum and completion of syllabus was found excellent,followed by 39.14 % very good,20.09 % good , average 3.74% and 0.35% poor . This reveals that the BoS at university level and teachers at college level have put their best efforts in the design and implementation of curriculum.

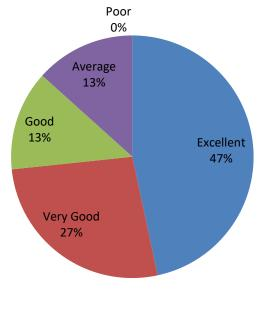
## Government College Bhoranj(Tarkwari) District Hamirpur (H.P.) 175025 Session 2020-2021 Aluminus Feedback on Curriculum

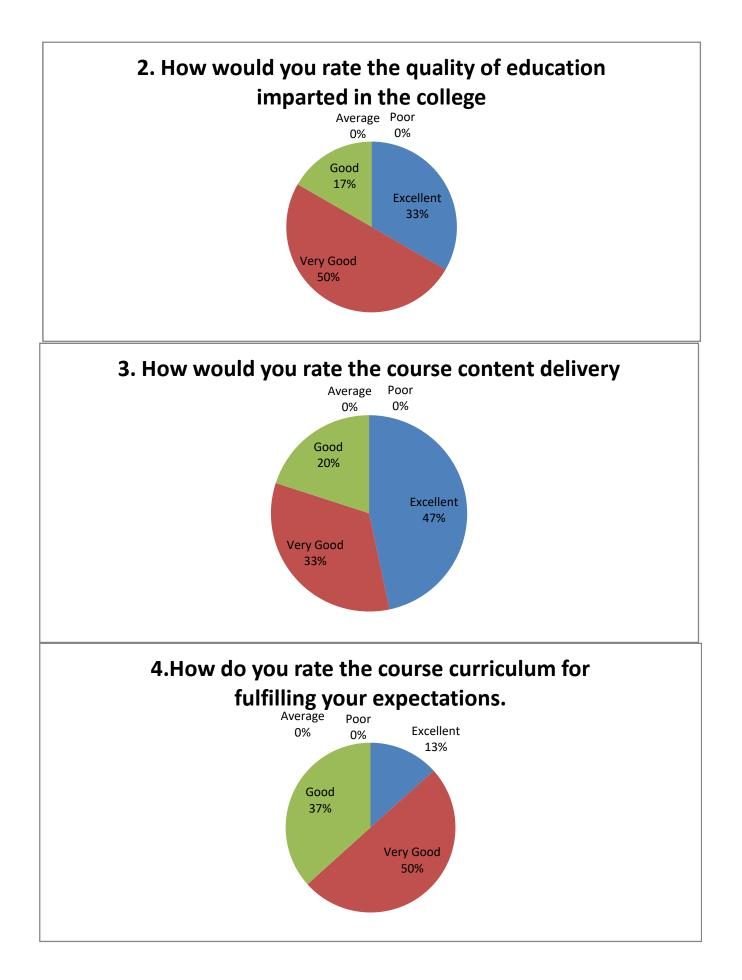
### Analysis of feedback from Aluminus on curriculum for the session 2020-21

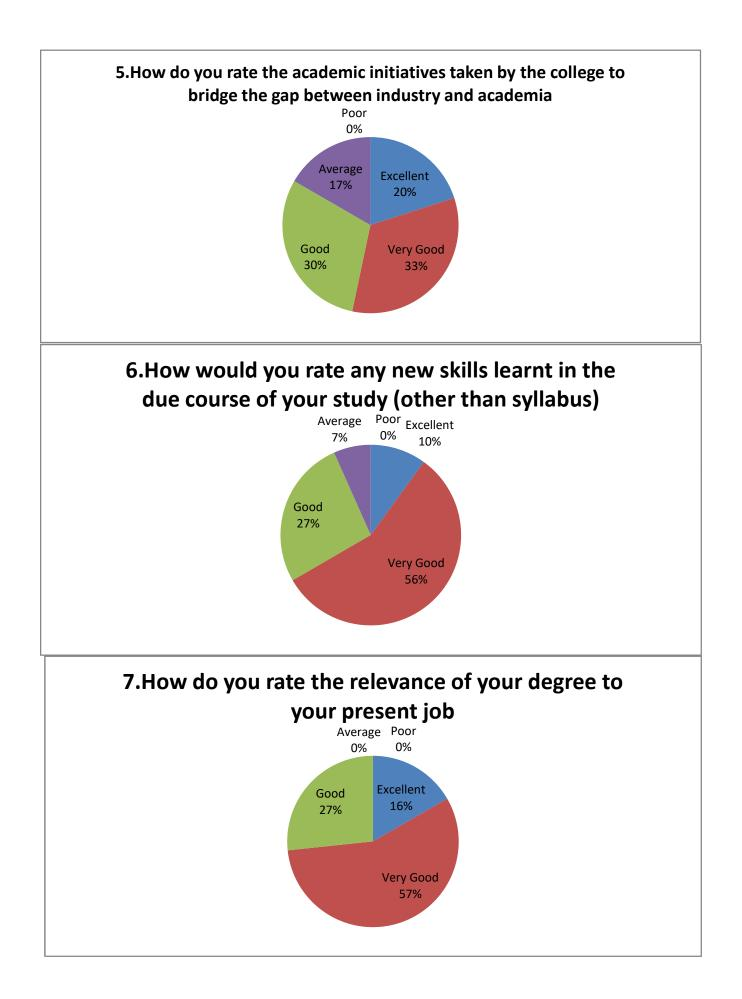
The feedback on curriculum was collected from the different aluminus. The main objective was to evaluate the rating of curriculum prescribed during the course , quality of education, course content delivery , fulfilling expectations , academic initiatives taken, new skill development programme other than syllabus, relevance of degree with present job, development activities and motivation for higher studies. The feedback taken on different components of curriculum was taken from the aluminus and is tabulated in Table No.1.

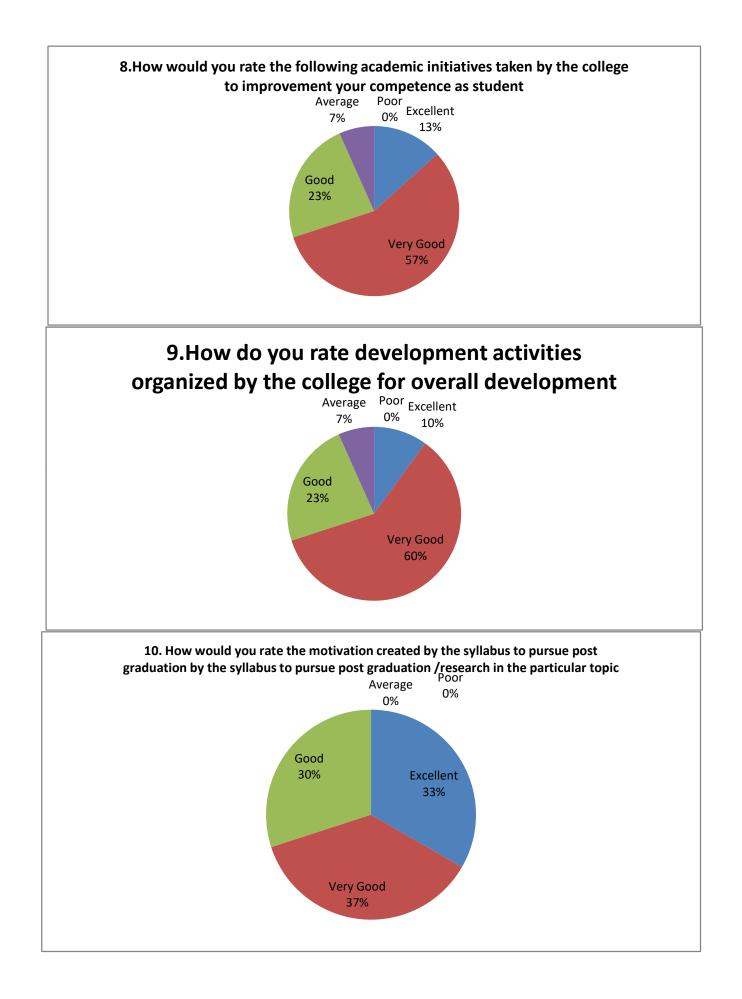
Question	Excellent	Very	Good	Average	Poor
Q1.	46.67	26.67	13.33	13.33	0.00
Q2.	33.33	50.00	16.67	0.00	0.00
Q3.	46.67	33.33	20.00	0.00	0.00
Q4.	13.33	50.00	36.67	0.00	0.00
Q5.	20.00	33.33	30.00	16.67	0.00
Q6.	10.00	56.67	26.67	6.67	0.00
Q7.	16.67	56.67	26.67	0.00	0.00
Q8.	13.33	56.67	23.33	6.67	0.00
Q9.	10.00	60.00	23.33	6.67	0.00
Q10.	33.33	36.67	30.00	0.00	0.00
Average	24.33	46.00	24.67	5.00	0.00

1.How would you rate the curriculum prescribed for your degree during your term in the college









Feedback analysis of Table No1 for the academic Session 2020-21, 24% of aluminus have responded that different components of curriculum prescribed during the course , quality of education, course content delivery , fulfilling expectations , academic initiatives taken, new skill development programme other than syllabus, relevance of degree with present job, development activities and motivation for higher studies was found excellent, followed by 46 % very good, 25% good. However, 5 % of aluminus have rated different components of the curriculum average and recommended improvement in it . This reveals that the BoS at university level and teachers at college level have put their best efforts in the design and implementation of curriculum.